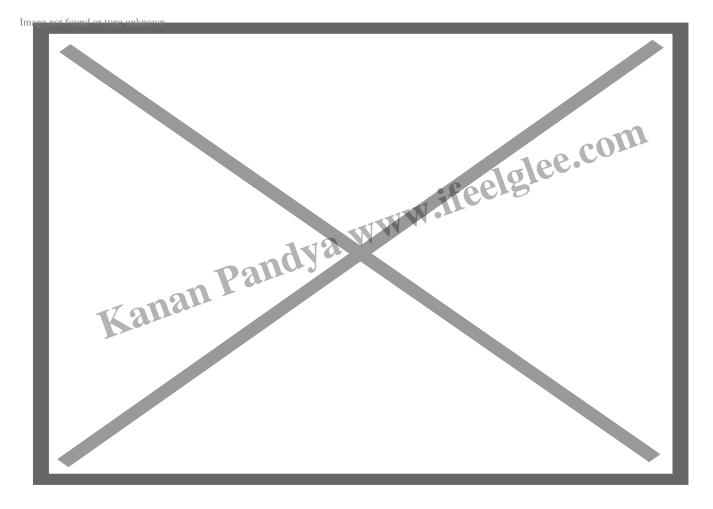
For You!! :-)

Description

Hello friends!! I am back with a new card. Its time for a new challenge at <u>Simply Create Too</u> blog and the current challenge is to create projects "For a Child", so make sure to visit the blog for super cute inspiration.




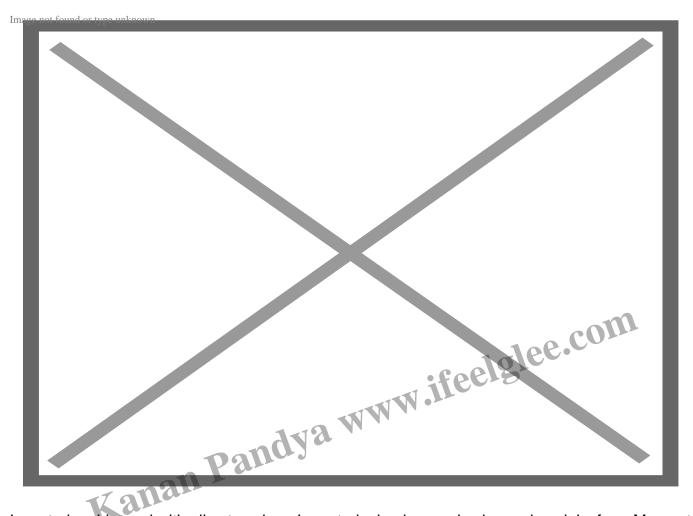
anaythinguopoes/pe unknown

I am entering for the current Curtain Call challenge.

Here's my card

Image not found or type unknown





I wanted a girly card with all cute colors. I created a background using various inks from Memento and Distress inks using mini circle stencil and reverse side of a clear stamp, love the colorful dots. I added a patterned paper from American Crafts and added a handmade flower using my new favorite floral Tim Holtz die. The lovely image is from Dear Lizzy's Day Dreamer collection. I colored the image using Prisma pencils. Added lots of glitter on all the dots, flower and image. The sentiment is by Penny Black. Hope you like my happy card.

Thank you so much for stopping by and see you all very soon. ðŸ™,

Challenges -

Word Art Wednesday – Challenge # 141 – Anything Goes

Curtain Call Inspiration Challenge – Anything Goes

Simon Says Stamps Blog – Wednesday Challenge – Spots and Dots

Category

1. Cards

Tags

- 1. Dear Lizzy
- 2. Penny Black
- 3. Prisma Pencils

Date Created

July 19, 2014 **Author** kanan0815

Kanan Pandya www.ifeelglee.com